open the doors to your imagination... www.indoors.ie



PRIMED FOR COLOUR

IRELAND'S LEADING INTERIOR DOORS, RADIATOR COVERS, SKIRTING & ARCHITRAVES

open the doors to your imagination...

The beauty and finish of **quality doors set the tone** for every room in your home.

They are unique, the one piece of furniture that travels through your entire home, room by room **joining styles, generating atmospheres and creating moments;** for your favourite relaxing space, the buzz of the dining room, to open- up living areas or indeed, to create a cosy atmosphere after a long day.

INDOORS ENDURE.

Quality doors well chosen for style, create an atmosphere that evolves over time. Season by season **adding new character to rooms ever changing.**


classic styling

The indoors range has been carefully **curated over 40 years** of Irish consumer research.

From solid timber, where the rich texture of the wood alone is the styling you require, to the primed for easy painting - **the range is balanced to suit style and budget.**

From Georgian heritage and contemporary American to Scandinavian and trend setting Italian styles, all blend into this seasons collection.

stylish interior doors that last



Simple style clean, crisp & contemporary

1

NEWADDITIONS



ATLANTA 1 PANEL PRIMED

VISIT US ONLINE TO REVIEW OUR ENTIRE COLLECTION AT YOUR LEISURE. FIND YOUR NEAREST STOCKIST AND SHOWROOM ALL AT THE TOUCH OF A BUTTON



LET'S GROW TOGETHER

ATLANTA 1 PANEL PRIMED

CHOOSE A STYLE THAT WILL EASILY FIT WITH THE TRENDS OF THE YEARS AHEAD

KIRKLAND ETCHED GLASS CLEAR BORDER PRIMED

olour is in! ,In fact, **lots of colour is in** with the Hygge style trend sweeping the interiors of all our homes. Peacock blues, rose pinks, sage greens, soft tones, warm shades for different seasons and different settings which are **all easily applied to our Primed collections.** Choose your preferred door style with a primed finish and colour it to your own taste as often as you like!

MARSEILLE 6 LITE PRIMED

ight and Space. Fill your home with light, bring the beauty of your garden into your cosy living area by choosing a folding/sliding door to **open up rooms inside and out.** Our glazed collections are designed to **brighten up every moment,** creating a refreshing sense of space and style throughout.

Indoors, primed for colour every season!



VISIT US ONLINE TO REVIEW OUR ENTIRE COLLECTION AT YOUR LEISURE. FIND YOUR NEAREST STOCKIST AND SHOWROOM ALL AT THE TOUCH OF A BUTTON



BORDEAUX 15 LITE PRIMED

LET'S GROW TOGETHER



Showpiece versus supporting act. Consider your door choice as a feature rather than a supporting act. A folding door, a glazed door, a contemporary primed door finished in the colour of the day generates a wow factor, when you hear 'Wow, nice doors' let that smile shine brightly! the white primed collection primed to colour...

www.indoors.ie



SLIDING DOOR KIT

SLIDE OR HIDE



The Indoors Aluminium sliding door kit is the latest trend for home owners keen on "space saving". Our aluminium sliding door kit can be used for both Pocket Doors (hidden from view, where doors slide into the wall) and wall mounted sliding door systems (the kit is visibly mounted above the door opening) Its unique wheel and track system ensures the highest quality movement on the market. It comes with an optional soft close feature. For double door specifications, two kits will be required. Each Kit is **2m long** and can hold a maximum weight of 100kg, Suitable for all doors between 18-44mm (thickness).



Our Loft Sliding Door Kit is a styling statement in itself. Designed to carry a single door, both door and kit combine visual aesthetics with functional space saving, ideal for the modern house or apartment. With smooth movement, it is suitable for all doors within the Indoors collection. Each Kit is 2m long and can hold a maximum weight of 100kg, Suitable for all doors up to 50mm (thickness).

THE WHITE PRIMED COLLECTION

WHITE PRIMED

COLLECTION

THE **VERSATILITY** OF THE PRIMED WHITE COLLECTION MAKES IT A POPULAR CHOICE. THIS CLASSIC DOOR, WITH ITS **CLEAN, CRISP LINES** REQUIRES ONLY A FINAL COAT OF FINISH, ALLOWING YOU TO EASILY TIE YOUR BEAUTIFUL NEW DOOR INTO YOUR COLOUR SCHEME.

AN INTERIOR DESIGNER'S DREAM ...


FEATURED DOOR: THE ATLANTA PRIMED



Atlanta 1 panel FD30 Primed


Savannah 5 panel vertical textured FD30 Primed

The Savannah 5 panel vertical design incorporates intricate vertical lines in a panel moulded design. With **high-quality textured faces**, this astounding door provides **the look and feel of a traditional timber door**.



STYLISH INTERIOR DOORS THAT LAST

THE WHITE PRIMED COLLECTION







SHAKER ST

The **Shaker Primed Collection** allows light to flow through **your home space** - available with clear, etched or opaque laminated glass. The opaque glass delivers complete privacy with optimum light transference. **Ideal for contemporary projects.**

THE WHITE PRIMED COLLECTION








This **attractive** panel configuration and ultra smooth white primed finish represents **a door range of contemporary looks** that will fit easily into any interior.

STYLISH INTERIOR DOORS THAT LAST

THE WHITE PRIMED COLLECTION





Alton Ladder design Primed



The ladder design gives a modern twist to a popular traditional style. This simple design suits both modern refurbishment and new build projects alike.

Clear Glass

Primed

STYLISH INTERIOR DOORS THAT LAST




Brookline 4 Line Horizontal Primed **Brookline** Clear Glass Primed

Our Primed Collection can be complemented with any colour finish to **create a stunning look** in glazed or solid form. Our idea is to make transforming your home **a simple and pleasurable experience**

WHITE STYLE


THE WHITE PRIMED COLLECTION



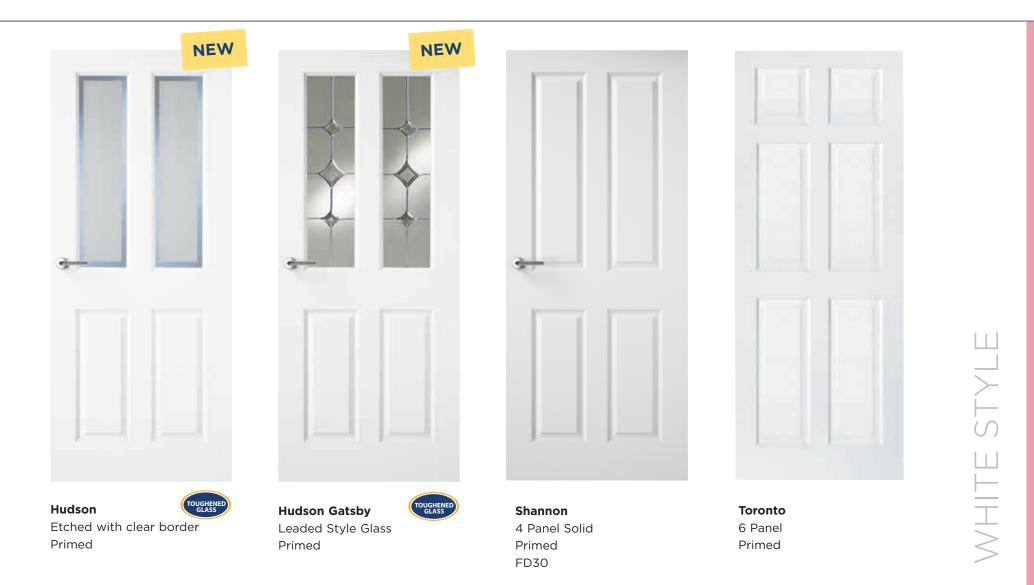


The attractive panel configuration and **ultra smooth white finish** represents a door range of classic looks that will fit easily into any interior. **All the benefits of a solid timber door** with an unbeatable factory smooth primed finish.

THE WHITE PRIMED COLLECTION



STYLISH INTERIOR DOORS THAT LAST



The **Primed Collection** from Indoors is pre-primed in a neutral white colour. All doors are **ready for finishing** with a final coat of paint in the colour of your choice.

THE WHITE PRIMED COLLECTION



			NEW	
				CATHEDRAL GLASS IS A DECORATIVE TEXTURED GLASS THAT ALLOWS THE LIGHT TO FLOW WITHOUT FULL TRANSPARENCY
				TAGE S ⁻
Ardmore 4 Panel Primed	Claremont Clear Bevelled Glass Primed	Claremont Ready to Glaze Primed	Claremont Cathedral Glass Primed	

The Heritage Collection is based on authentic period designs. Featuring traditional flat panels with hand finished mouldings, they are ideal for either sympathetic restoration projects or **creating a unique style** in new homes. This attractive panel configuration and ultra smooth white finish represents a door range of classic looks that will fit easily into any interior. Heritage Primed Doors are 44mm thick with all the benefits of a solid door with an **unbeatable factory smooth primed finish**.

AMERICAN OAK

COLLECTION

IT IS RARE FOR A STYLE TO **COMBINE CONTEMPORARY ELEGANCE AND REMAIN CLASSIC**, THE SHAKER IS ONE SUCH EXCEPTION. ITS APPEAL CAN BE SEEN IN HOMES ACROSS ALL CONTINENTS, THE RANGE **OFFERS LIGHT AND SOLID STYLES TO SUIT EVERY HOME.**

a company to a sur

See page 6 & 7 for sliding door kits

FEATURED DOOR: RUSHMORE OPAQUE



SHAKER STYLE

NEW

TIPS AND SUGGESTIONS ONLINE AT WWW.INDOORS.IE

THE AMERICAN OAK COLLECTION







Hartford 6 Panel Pre-Finished


Lawrence 4 Panel Pre-Finished

Addison Ready to Glaze Pre-Finished

- Made with Grade A American White Oak real wood veneers
- Pre-finished with three coats of **hard wearing polyurethane lacquer** for a durable, superb smooth finish
- All Oak Doors 44mm thick







The American White Oak Collection is ideal for either contemporary or traditional interiors. Choose from solid and pre-glazed (toughened) options. Full range of Frames, Skirting and Architraves in our Indoors Essentials section pages 47 to 54.

FIND YOUR LOCAL RETAILER ONLINE AT WWW.INDOORS.IE

THE RED DEAL COLLECTION

RED DEAL

COLLECTION

THE NATURAL BRIGHT WOOD COLOUR OF RED DEAL HAS LONG BEEN ATTRACTIVE TO HOME RENOVATORS AND ARCHITECTS ALIKE. OUR PREMIUM RED DEAL COLLECTION IS BUILT TO LAST LONG INTO THE FUTURE ENSURING ITS VALUE IS GUARANTEED...

FEATURED DOOR: SHELTON 4 PANEL





Rosemont 6 Panel Pre-Finished

Shelton 4 Panel Pre-Finished



Shelton Ready to Glaze Pre-Finished



Shelton Gatsby Leaded Style Glass Pre-Finished

Shelton Tintern Leaded Style Glass

Pre-Finished

PREMIUM RE

rafted from **premium solid red deal** for ultimate strength and stability, the mellow rich colour of this timber **adds warmth and** Acharacter to any home. Finally, each door is Pre-finished with 3 coats of hard wearing lacquer for a superb satin finish.

THE PREMIUM PINE COLLECTION



PINE DOORS OFFER A HUGE VARIETY AND VERSATILITY IN ANY INTERIOR SETTING. ENHANCE YOUR LIVING SPACE WITH A NATURAL TIMBER LOOK BY CHOOSING FROM OUR PRE-FINISHED OR UN-FINISHED RANGES.





Stafford 6 Panel Pre-finished



Milford 4 Panel Pre-finished



Milford Ready to Glaze Pre-finished

Our Pre-Finished Pine collection offers **classic style, versatility and value for money.**

- All Pre-Finished Pine doors are 44mm thick
- Pre-Finished with **3 coats of Hard wearing Polyurethane lacquer**
- Engineered styles for greater stability





THE PREMIUM PINE COLLECTION

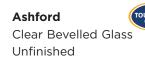






Berkley 6 Panel Unfinished









Camden Framed L&B Unfinished



Tnfinished pine doors are **wonderfully versatile** for painting in any colour scheme to **complement the ever changing styles of your home.**



STYLISH INTERIOR DOORS THAT LAST

THE MASONITE DOOR COLLECTION





INTRODUCING OUR STUNNING RANGE OF MOULDED DOORS WHICH COMBINES STYLE AND AFFORDABILITY

Killeshandra 2 Panel Smooth Primed

paint finishing.

Carrick 6 Panel Smooth Primed

Shannon Primed

4 Panel Smooth

ur Masonite panel doors incorporate **quality one piece facings**, offering **excellent appearance and performance**. Masonite door facings are **100% Irish manufactured**. Smooth & textured white base coated faces, suitable for

Shannon Glazed Smooth* Primed

Leitrim 6 Panel Textured Primed

Atlanta 1 Panel smooth Primed











STX

NEW

-9

THE FIRE DOOR COLLECTION

THE FIRE DOOR

1-2-

3,02

FEATURED DOOR: BROOKLINE



4 Line Horizontal Smooth

Brookline

Primed



Alton Ladder Design Smooth Primed

Your door can be your greatest friend in times of emergency. Our Fire Door collection is designed and tested to keep you safe when the situation demands it. Solid, easy to maintain and well styled we recommend making this an essential part of your door selection. All our fire doors are independently tested and certified with audits regularly carried out at place of manufacture that cover design, performance and quality assurance. Always refer to relevant fire door certificates for full instructions on installation and compliance

STYLISH INTERIOR DOORS THAT LAST

Savannah 5 panel vertical textured Primed



Atlanta 1 Panel Smooth Primed









NEW

Carrick 6 Panel Smooth Primed

Shannon 4 Panel Smooth Primed

Leitrim 6 Panel Textured Primed

Fully certified Fire Doors, FD30 50 FD60 available.

ur premium moulded firedoor range is an exquisite collection of finely detailed moulded panel doors in both classic and contemporary styles. The smooth finish gives a sleek modern look and feel.



FIREDOORS

THE FIRE DOOR COLLECTION





Paint Grade Plus Primed

Design 18G Primed

- No on site preparation required
- Pre-primed ready to paint
- No sanding or filling required to the face or edge
- Only the edge is required to be primed prior to painting
- Has a smooth face so easy to paint
- Quick installation due to less preparation
- Reduced decoration times meaning lower cost


*Glazed FIRESHIELD doors are supplied with clear Georgian wired fire rated glass.

0 R S


DE PLUS

PAINT GRAI





Choice. Lipped on the two vertical edges for ease of installation on refurbishment projects. Full PEFC chain of custody certification is standard, making this door **ideal when contractual environmental statutes or compliance exists**.





CHECK OUT OUR WEBSITE AT WWW.INDOORS.IE FOR LATEST UPDATES



Truly timeless, the Portfolio classic oak vertical door **adds a touch of sophistication to any décor.** A favourite with interior design experts, this popular choice benefits from portfolio's unique technology offering a **consistent yet unique veneer finish.**

STYLISH INTERIOR DOORS THAT LAST

FEATURED DOOR: FLUSH OAK



Flush Oak **Pre-Finished**

Flush Oak Glazed Design 7G Pre-Finished

Flush Oak Glazed Design 18G Pre-Finished

Fire Frames, FD30, FD60 & Intumescent Fire Seals







Fire Only Brown

Fire & Smoke Brown

Fire & Smoke White



Hardwood Frame

(90mm x 44mm x 2.1m)

Fire Only

White

With Fireseal

FD30 Primed



Nire Seals. Suitable for use with Premdor firedoors to achieve FD30/FD60 rating. Always refer to relevant fire door certificates for full instructions on installation and compliance. (Frames & seals sold separately).

- Manufactured using Premdor's Veneer Match technology.
- Doors are created by engineering real veneers into a consistent • grain and consistent colour that still allows for natural variation.
- Co-ordinating lippings, solid in colour throughout and designed to closely match the colour of the face veneer.
- Co-ordinating beading, foil wrapped in a colour that closely matches the face veneer.
- Fire doors are compliant with British Standards and the BWF Certifire Scheme. ٠
- FD30 and FD60 fire doors available. •
- Glass is fire rated clear wired glass. •
- 10 year guarantee. •



MADE TO ORDER FIRE DOORS

PREMDOR





OUR NEW FIRE DOOR COLLECTION OFFERS AN ATTRACTIVE AND INDIVIDUAL APPEARANCE. CHOOSE FROM OUR RANGE OF **QUALITY REAL WOOD VENEERS.**

- Natural real wood veneers provide a quality and individual appearance
- Door facings are **fully lacquered and veneered edge to edge.**
- Fully certified Fire Doors, FD30 (30 minutes) and FD60 (60 minutes) available.



FIRE DOOR GLAZING OPTIONS



Optimise light and ensure ease of mobility in communal areas by selecting from our extensive range of glazed fire doors. **Glazing options available for all veneered, primed and paint grade doors.** Glass options available: fire rated Georgian clear wired glass, or clear glass.

CHECK OUT OUR WEBSITE AT WWW.INDOORS.IE FOR LATEST UPDATES

THE PORTFOLIO COLLECTION - CONTEMPORARY



Premdor's Portfolio collection brings together **cutting edge Veneer Match technology** and an **unrivalled selection of stylish finishes**. This unique collection is created by engineering real veneers into a consistent grain pattern and colour, but still allowing for natural variation within the doors.



Ilean lines and cutting-edge design inspired the Portfolio Contemporary range.
This extensive choice ensures a contemporary highlight to any interior.

STYLISH INTERIOR DOORS THAT LAST

CONTEMPORARY RANGE



Light Grey Horizontal

Light Grey Two Stile

i**rey** le

Light Grey Four Line Vertical

Light Grey Four Line Horizontal

Black & Light Grey

Glass options



The desire for modern interiors was the key driver for the development of this range. This interpretation ensures this range is at **the forefront of current design trends**.



THE PORTFOLIO COLLECTION - NATURAL





Scandinavian Horizontal Scandinavian Two Stile

Our Natural range brings the **beauty of the outdoors inside**. The quality of the materials of this exclusive range truly speak for themselves. This is a **homely yet fashion-focused collection** which combines the very latest interior trends with the beauty of natural wood, exuding **understated style**.

STYLISH INTERIOR DOORS THAT LAST









Glass options available on page 41





EXOTIC RANGE



Ebony Vertical



Wenge Vertical

Bold shades and textures come together in this **truly Exotic The fiery** colour palette will add **striking accents and highlights** to otherwise neutral tones and enhance key interior pieces. This exciting range **offers an exotic twist to any space**.

CHECK OUT OUR WEBSITE AT WWW.INDOORS.IE FOR LATEST UPDATES





Glass options available on page 41

THE PORTFOLIO COLLECTION - CLASSIC



STYLISH INTERIOR DOORS THAT LAST



ESSENTIAL FINISHING TOUCHES

DOOR FRAMES ARCHITRAVES SKIRTINGS


COMPLEMENT YOUR DOORS. ENHANCE YOUR HOME. CREATE YOUR OWN STYLE.

FEATURED DOOR: ALTON LADDER


PRIMED OGEE STYLE



FRAMES, SADDLE BOARDS, T-REBATES & HOCKEY STICKS



FRAMES, SKIRTING & ARCHITRAVES



PRIMED CHAMFERED STYLE



FRAMES, SKIRTING & ARCHITRAVES

PRE-FINISHED OAK CHAMFERED STYLE



PRE-FINISHED OAK OGEE STYLE



FRAMES, SKIRTING & ARCHITRAVES

PRE-FINISHED OAK CONTEMPORARY STYLE



FIND YOUR LOCAL RETAILER ONLINE AT WWW.INDOORS.IE

LEDGED & BRACED

COLLECTION







Camden Framed Ledged & Braced Reverse Detail



Ledged & Braced



Reverse Detail

Framed ledged and braced door dimensons. Available in: 1981mm (78") x 762mm (30") and 2032mm (80") x 813mm (32") Ledged and braced door dimensions. Available in: 2032mm (80") x 813mm (32")

The Ledged and Braced Door is constructed with TG&V boards in a **sturdy ledged and braced construction. Made in Solid Pine from managed forests** it is suitable for both external and internal use*. This door is perfect for gates or the front door of sheds. **Can be painted or stained** - the choice is yours.

* To ensure that your doors look and perform to the highest standards please follow the care and installation guidelines provided with this door.

CHECK OUT OUR WEBSITE AT **WWW.INDOORS.IE** FOR LATEST UPDATES

EXTERIOR DOORS



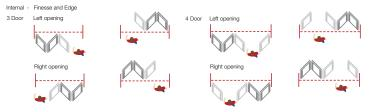
SLIDEFOLD WHITE FINESSE



The slidefold finesse door is a unique folding, sliding door system that provides a **combination of quality, design, technology and affordability** and has taken the market by storm. The doors are based on our highly successful and extremely popular external, sliding, folding door sets.

Configuration

The sets can be fitted to open into or out from the room of your choice, and opening from left to right or from right to left.



All sets are 2074mm high, outer frame dimension. Each door is 40mm thick and the frames size is 133mm.

Size Guide

All sets are 2074mm high, outer frame dimension. The sets are available in 4 different sizes.

Outer Frame Width 1790mm

2090mm 2390mm 2990mm

Engineered construction for additional stability Available in Pre Finished White or Unfinished Oak veneered surface All Doors are 40mm thick Each Set supplied with doors, frame, seals, folding hardware and mortice lock. Glass is tempered safety glass & complies with BSEN12150/12600

SLIDEFOLD OAK FINESSE

The Finesse internal folding sliding door and room divider brings elegance and beauty to the inside of your home, giving you the option of bright open spaces when open, and cosy rooms when closed.

Finesse has a top-hung roller system for a **smooth fingertip opening and closing action.**

Consisting of a single glass pane of **toughened safety glass**, the Finesse room divider are totally reversible for left or right opening without having to specify on the order. There is a daily access door for ease of entry and exit without having to open the whole of the set.



Simple to install, each Finesse internal folding sliding door set includes doors, frames, top quality aluminium - folding hardware, tracks, and easy-to-follow assembly and installation instructions. Door handle is not supplied so you can acquire one that matches your other internal door handles.



Special seals keep the draughts out.



Slide bolts are included to keep the doors closed and in line



Our internal doors are the first in Ireland with completely premachined frames for easy assembly.



Your flooring butts up neatly to the oak sill, which has a special aluminium sub sill for easy fitting and extra strength

SLIDEFOLD INTERIOR INSPIRE

ew SlideFold Inspire folding doors are a totally new and unique concept in internal folding room dividers. It offers **simplicity**, **flexibility and stunning good looks** simply not available from any other manufacturer.

SlideFold Inspire 8ft and 9ft have four doors, with

the two centre doors **opening individually or together**, for daily access between the rooms. Then by simply unlocking the top slide bolts the doors can be folded to the left and the right and then **easily fold back against the wall** to provide full open access between the two rooms. The 6ft and 7ft sets have three doors only, the 4ft and 5ft set have 2 doors only.





Size Guide

All sets are 2007mm high, outer frame dimension. The sets are available in 6 different sizes.

Outer Frame Width 1190mm 1490mm 1790mm

2090mm 2390mm 2690mm

Engineered construction for additional stability Unfinished Oak veneered surface All Doors are 40mm thick Each Set supplied with doors, frame, seals, folding Nardware and mortice lock. Glass is tempered safety glass & complies with BSEN12150/12600

SLIDEFOLD EXTERNAL ALI CLAD

 $T_{\text{grey powder coated aluminium outside and natural clear} oak inside. They are designed to be installed by any competent builder and no specialist aluminium door installation experience is required.}$



Grey or white powder coated aluminium outside
Oak inside is factory finished with 3 coats of clear polyurethane finish
All doors are 72mm thick
44mm thickness triple glazed units.
All sets are document L compliant for thermal efficiency & low carbon emissions. U Value 1.0
Glass is toughened to the latest european standards & complies with BSEN12150/12600

5 or 6

2990mm

3590mm 4190mm 4790mm

10ft

SLIDEFOLD EXTERNAL ELITE

 $T^{he} \ SlideFold \ Elite \ is \ a \ unique \ folding \ , \ sliding \ door \ system \ providing \ a \ combination \ of \ quality, \ design, \ technology \ and \ affordability. Each \ door \ set \ has \ a \ slow \ grown \ hardwood \ engineered \ core \ with \ a \ beautiful \ real \ Oak \ veneer.$





Extra thick 54mm doors for greater stability & insulation Factory Finished to the highest standard with three coats. 24mm Double glazed units with thermally efficient low E glass. Glass is toughened safety glass. tested to BSEN 12150IC2 & BSEN12600 British standards.

(ALL SETS ARE 2090MM HIGH, OUTER FRAME DIMENSION)

Size	Frame Width	Doors
6ft	1790mm	3
7ft	2090mm	3
8ft	2390mm	3
9ft	2690mm	3
10ft	2990mm	4
12ft	3590mm	5
14ft	4190mm	6
16ft	4790mm	6

SLIDEFOLD EXTERNAL MASTER

The SlideFold Master series is a very attractive folding , sliding door system offering quality and style at an affordable price. This option comes with a hardwood veneer which has a crisp factory applied white finish. This range gives you all the design and colour scheme possibilities of a pure white finish



Factory Finished to the highest standard with a satin white finish. 24mm Double glazed units with thermally efficient low E glass. Glass is toughened safety glass. tested to BSEN 12150IC2 & BSEN12600 British standards. All sets are document L complaint to meet current building regulations for thermal efficiency, achieving a U Value rating of 1.5 W/m2k



2990mm

3590mm

4190mm

4790mm

10ft

RADIATORS COVERS

COLLECTION

FURTHER COMPLEMENT YOUR DOORS AND ENHANCE THE OVERALL LOOK BY CHOOSING ONE OF OUR STYLISH RADIATOR COVERS





Pre-finished White. Adjustable width for perfect fit. Assembles in minutes. Easy 'keyslot fittings. Includes grille.

Prefinished white and oak veneer Assembles in minutes. Easy 'keyslot fittings. ncludes grille

Choosing Your Radiator Cover

Contemporary Adjustable

Size	Measurements	Width Min Max	Height	Depth
Medium	External Cabinet Size	975mm 1425mm	918mm	220mm
	Maximum Radiator Size	900mm 1350mm	870mm	140mm
Large	External Cabinet Size	1430mm 2000mm	918mm	220mm
	Maximum Radiator Size	1355mm 1925mm	870mm	140mm

Georgian Two Tone

Size	Measurements	Width	Height	Depth
Small	External Cabinet Size	1017mm	800mm	180mm
	Maximum Radiator Size	910mm	750mm	100mm
Medium	External Cabinet Size	1198mm	900mm	200mm
	Maximum Radiator Size	1100mm	855mm	120mm
Large	External Cabinet Size	1710mm	900mm	200mm
	Maximum Radiator Size	1600mm	855mm	120mm

ASSEMBLES IN MINUTES

EASY 'KEYSLOT' FITTINGS





Adjustable width for perfect fit. Complete with best selling Oregan screen. Pre-finished White & Oak Veneer. Available in medium and large. Easy click assembly with wall fixings.



Most popular design. Adjustable width for perfect fit. Satin White veneer. Complete with best selling Oregan screen. Easy click assembly with wall fixings.

-		
		_

Contemporary design. Pre-Finished in Satin White. Slatted grill removes for easy access to radiator valves. Available in 3 popular sizes. Easy click assembly with wall fixings.



Luxurious Georgian style. Satin White Oregan grill removes for easy access to radiator valves. Available in 3 popular sizes. Easy click assembly with wall fixings.

Step 1 Measure your radiator size (including valves)

Step 2 Choose your radiator cover design

Step 3 Choose the appropriate radiator cover size

Two Tone Adjustable

Size	Measurements	Width _{Min Max}	Height	Depth
Medium	External Cabinet Size	975mm 1425mm	918mm	220mm
	Maximum Radiator Size	900mm 1350mm	870mm	140mm
Large	External Cabinet Size	1430mm 2000mm	918mm	220mm
	Maximum Radiator Size	1355mm 1925mm	870mm	140mm

Classic	Adjust	table
---------	--------	-------

Size	Measurements	Width Min Max	Height	Depth
Medium	External Cabinet Size	975mm 1425mm	918mm	220mm
	Maximum Radiator Size	900mm 1350mm	870mm	140mm
Large	External Cabinet Size	1430mm 2000mm	918mm	220mm
	Maximum Radiator Size	1355mm 1925mm	870mm	140mm

Size	Measurements	Width	Height	Depth
Small	External Cabinet Size	1020mm	800mm	180mm
	Maximum Radiator Size	940mm	775mm	110mm
Medium	External Cabinet Size	1195mm	900mm	200mm
	Maximum Radiator Size	1113mm	870mm	130mm
Large	External Cabinet Size	1710mm	900mm	200mm
	Maximum Radiator Size	1640mm	870mm	130mm

La

ize	Measurements	Width	Height	Depth
nall	External Cabinet Size	1017mm	800mm	180mm
	Maximum Radiator Size	910mm	750mm	100mm
edium	External Cabinet Size	1198mm	900mm	200mm
	Maximum Radiator Size	1100mm	855mm	120mm
irge	External Cabinet Size	1710mm	900mm	200mm
	Maximum Radiator Size	1600mm	855mm	120mm

THE TOTAL COLLECTION



- Available in a wide range of popular metric sizes.
- Crafted from solid laminated pine for greater strength and stability.
- Fine sanded and ready to finish with paint or varnish.

- All timber used is from sustainable forests.
- Open slats on each door allows air to circulate
- ideal for wardrobes and storage projects

	SIZE IMPERIAL	78x24"	78x26"	78x27"	78x28"	78x30"	78x33"	80x32"	80x34"
	SIZE METRIC	1981x610	1981x660	1981x686	1981x711	1981x762	1981x838	2032x813	2032x864
					1	1	1		1
	Atlanta 1 panel Primed,	•	•		•	•		•	•
PRIMED WHITE	Savannah 5 Panel Vertical	•	•		•	•		•	•
COLLECTION	Winston White Glazed Primed				•	•		•	•
	Auburn White Primed	•	•		•	•		•	•
	Auburn White Etched Glass Primed					•		•	
	Gibson Primed					•		•	
	Toronto Primed	•	•		•	•		•	•
	Bordeaux 15 Lite Primed					•		•	
	Marseille 6 Lite Primed					•		•	
	Shannon 4 Panel Solid (FD30)	•	•		•	•		•	•
	Hudson Etched with clear border					•		•	
	Hudson Gatsby Leaded style					•		•	
	Kenmore White Single Panel Primed	•	•		•	•	•	•	•
	Kenmore White Clear Glass Primed	•			•	•		•	•
	Kenmore White Opaque Glass Primed	•			•	•		•	•
	Kenmore White Etched Glass Primed				•	•		•	•
	Ardmore 4 Panel Primed	•	•	•	•	•	•	•	•
	Claremont Ready to Glaze					•	•	•	
	Claremont Bevelled Glass Primed					•		•	
	Claremont Catheral leaded style					•		•	
	Kirkland 4 Panel Primed	•	•		•	•		•	•
	Kirkland Clear Glazed Primed					•		•	•
	Kirkland Etched Primed					•		•	•
	Kirkland Etched Clear Border							•	
	Alton Primed	•	•		•	•		•	•
	Alton Clear Glass Primed	-							
	Brookline 4 Line Horizontal Primed	•	•		•	•		•	•
	Brookine Glazed					•		•	
						-		-	
	Hartford 6 Panel - PF	•	•	•	•	•	•	•	•
AMERICAN OAK	Lawrence 4 Panel - PF	•	•	•	•	•	•	•	•
COLLECTION	Merville Clear Bevelled Glass - PF					•		•	
(PF = Pre-finished)	Addison Ready to Glaze - PF				•	•	•	•	•
	Addison Tintern Leaded - PF					•		•	
	Addison Clear Bevelled - PF					•		•	
	Addison Gatsby Leaded Style - PF					•		•	
	Addison Austin 9 Lite glazed					•		•	
	Rushmore Clear Glass - PF					•		•	
	Rushmore Opaque Glass - PF	•			•	•	•	•	•
	Rushmore Etched Glass Clear Border					•		•	•
	Rushmore Oak Single Panel - PF	•	•		•	•	•	•	•

THE TOTAL COLLECTION

	SIZE IMPERIAL	78x24"	78x26"	78x27"	78x28"	78x30"	78x33"	80x32"	80x34"	
	SIZE METRIC	1981x610	1981x660	1981x686	1981x711	1981x762	1981x838	2032x813	2032x864	-
										_
	Stafford 6 panel	•	•		•	•		•	•	
PREMIUM PINE	Milford 4 panel	•	•		•	•		•	•	
COLLECTION	Milford ready to glaze					•		•		
	Ashford 4 panel	•	•		•	•	•	•	•	
	Ashford glazed					•		•		
	Berkley 6 panel	•	•		•	•	•	•	•	
	Camden Framed L&B)					•		•		
	Rosemont 6 Panel Pre-Finished	•	•		•	•		•	•	1
RED DEAL	Shelton 4 Panel Pre-Finished		•		•	•		•	•	
COLLECTION	Shelton Ready to Glaze Pre-Finished				•	•		•		
COLLECTION	Shelton Gatsby Leaded Style Pre-Finished					•		•		
	Shelton Tintern Leaded Style Pre-Finished					•		•		
						1		1		2040x92
	Atlanta 1 Panel Smooth	•	•		•	•		•	•	
MASONITE	Carrick 6 Panel Smooth	•	•		•	•		•	•	
COLLECTION	Shannon 4 Panel	•	•		•	•		•	•	
	Shannon Glazed*					•		•		
	Leitrim 6 Panel Textured	•	•		•	•		•	•	
	Killeshandra 2 panel smooth	•	•		•	•		•	•	

	SIZE IMPERIAL	78x24"	78x26"	78x27"	78x28"	78x30"	78x33"	80x32"	80x34"		
	SIZE METRIC	1981x610	1981x660	1981x686	1981x711	1981x762	1981x838	2032x813	2032x864	2040x92	
				1			1			1	
	Carrick 6 Panel FD30*	•	•		•	•		•	•		
FIRE DOOR	Carrick 6 Panel FD60*							•			
COLLECTION	Shannon 4 Panel FD30*	•	•		•	•		•	•		
(FD30 = 30mins	Leitrim Textured FD30*	•	•		•	•		•	•		
FD60 = 60mins)	Killeshandra 2 panel FD30*	•	•		•	•		•	•		
	Alton Ladder FD30	•	•		•	•		•	•		
	Brookline 4 Line Horizonital FD30	•	•		•	•		•	•		
	Savannah 5 Panel Vertical	•	•		•	•		•	•		
	Atlanta 1 Panel Moulded FD30	•	•		•	•		•	•		
	Paint Grade Plus FD30* Fireshield	•	•		•	•		•	•	•	
	Paint Grade Plus 18G FD30 Fireshield					•		•	•		
	Popular Paint Grade FD30 Fireshield*	•	•		•	•		•	•	•	
	Popular Paint Grade FD60*					•		•			
	Popular Paint Grade FD30* Glazed 18G Design								•		
	Popular FD30 Glazed 7G Design (30 minutes)					•		•			
	Interior Flush Oak FD30 Fire Doors	•	•		•	•		•	•		
	Interior Flush Oak FD60 Fire Doors					•		•			
	Flushed Oak FD30 Glazed 18G Design								•		
	Flushed Oak FD30 Glazed 7G Design					•		•			
	Interior Flush Fire Doors	A wide	variety of size	es available to	order, contac	t our dedicate	ed sales team	for more info	rmation		
	Interior Flush Fire Door Glazed Options A wide variety of sizes available to order, contact our dedicated sales team for more information										
	Portfolio Collection Fire Doors A wide variety of sizes available to order, contact our dedicated sales team for more information										
LEDGED	Ledged & Braced					•		•			
& BRACED											
	Indoors 2m 100kg aluminium sliding door rail kit Indoors 2m sliding door rail aluminium cover Indoors 2m 100kg loft black sliding door rail kit										
SLIDING DOOR KITS											
	Width (outer frame) / Height(outer frame)	INSPIREFINESSEWidthHeightWidthHeight			ALI Width	CLAD Height	ELITE/ Width	MASTER Height			
	3 Door - 6ft	1790mm	2007mm	1790mm	2074mm	1790mm	2090mm	1790mm	2090mm		
SLIDEFOLD	3 Door - 7ft	2090mm	2007mm	2090mm	2074mm	2090mm	2090mm	2090mm	2090mm		
COLLECTION	3 Door - 8ft	-	-	2390mm	2074mm	2390mm	2090mm	2390mm	2090mm		
	3 Door - 9ft	-	-	-	-	-	-	2690mm	2090mm		
	4 Door	2390mm	2007mm	2990mm	2074mm	2990mm	2090mm	2990mm	2090mm		
	5 Door - 12ft	-	-	-	-	3590mm	2090mm	3590mm	2090mm		
	6 Door - 14ft	-	-	-	-	4190mm	2090mm	4190mm	2090mm		
	6 Door - 16ft		1	1	1	4790mm	2090mm	4790mm	2090mm	1	

TO ENSURE THAT YOUR DOORS LOOK AND PERFORM TO THE HIGHEST STANDARDS, PLEASE FOLLOW THESE CARE AND INSTALLATION GUIDELINES:

WHEN YOU RECEIVE YOU DOORS

You should check each door thoroughly to ensure they are in perfect condition and have not been damaged during transit or storage and report any problems immediately. Always use 2 people when lifting doors and lift by the edges and not by the glazing bars or panels. Allow your doors at least 7 days to acclimatise to the room where they will be fitted. Store them at normal room temperature (about 20 degrees) lying FLAT on 3 battens to allow the air to circulate. Ensure the room is dry and well ventilated.

TEMPERATURE & HUMIDITY

All timber naturally expands when it absorbs moisture, and contracts when it dries. It is vitally important that your doors are protected from extremes of heat and humidity. Never fit or store doors in a newly plastered room or building. Please allow at least three months to ensure the rooms have been heated and dried thoroughly. We recommend that rooms are maintained between 18 – 20 degrees Celsius and between 40% - 60% humidity. Extremes of heat, dryness or humidity can cause cracking or warping. If under-floor heating is installed, it is recommended that it is not kept at a high setting for prolonged periods and at least 3 coats of sealer are applied on the bottom edge of each door.

UNFINISHED DOORS - SEAL BEFORE HANGING

You must not hang unfinished doors without fully sealing all surfaces, edges & cut-outs. It is very important that end grain on the top and bottom edges of the door is fully sealed as this is where moisture can most easily enter the door. Failure to properly seal the door can result in swelling, twisting, bowing, de-lamination or cracking. These problems may occur immediately or over a prolonged period depending on the conditions. We recommend that 2 coats of solvent based sealer are used. In areas such as bathrooms, kitchens and hot presses, where variations in humidity are likely, we recommend an extra coat of sealer. Water based finishes are NOT suitable for sealing wooden doors and base coat stains or primers are not considered to be an adequate sealant.

PRIMED/PRE-FINISHED DOORS - RESEAL AFTER ALTERING

Primed or Pre-Finished doors are already fully sealed. It is important however, to re-seal all exposed surfaces after trimming or cutting out for locks and hinges. Handle pre-finished doors with extreme care to ensure the surface is not damaged in any way. Doors should not be laid on their side or edge without protecting the surface with cardboard.

ALL PRE-GLAZED DOORS FITTED WITH SAFETY GLASS

For your safety, all our pre-glazed doors use toughened or laminated glass. Take care to avoid any impact to glass when hanging or fitting the hardware. For a superior finish, some of our Pre-Glazed doors may be glazed using the Cassette Glazing System and cannot be replaced. Glass should be checked thoroughly in daylight before hanging and any defects reported immediately.

GLASS MAINTENANCE

Glass may be cleaned using a soft damp cloth. Do not use any abrasives or cleaning fluids. Care should be taken when cleaning leaded or screen printed glass as excessive cleaning can damage or remove the finish.

INSTALLING YOUR DOOR

Before you start, inspect your doors thoroughly on all sides. Any roughness or slight gaps on unfinished or primed doors can simply be rectified by light sanding. Wood filler may be used if necessary to achieve a perfect finish. If you need to trim the door, reduce equally on both sides by no more than 5mm. The top and bottom of the door should not be reduced by more than 10mm to maintain the proportions and stability of the door. Do not fit locks where the stile meets the midrail, as this could weaken the door Joints. Keep the lock cavity to a minimum. Locks etc. must be installed before hanging the door and always use 3 hinges. Care should be taken to ensure hinges are fitted in perfect alignment.

If you need to rebate your doors, you should check the individual door specifications before rebating as not all doors are suitable for rebating. Rebate strips are available to suit most doors

FINAL FINISHING (UNFINISHED DOORS ONLY)

When the sealed door is hung, it should be finished immediately with a good, oil based paint or varnish treatment. Always follow the manufacturers' instructions for the paint stain or varnish to be used. All surfaces of the door must be treated at the same time to prevent moisture imbalance, do not finish one side of the door only.

CARE AND MAINTENANCE

Regular care and maintenance will enhance the appearance and pro-long the life of your doors. Annual inspection and touch ups will prevent any breakdown of the finish and also protects the timber from deterioration. Panels are floating and can expand or contract to allow for variations in temperature. This can occasionally expose paint lines along the edges. This is not a fault and can easily be sanded and refinished. Regularly clean glass with warm, soapy water. Avoid using abrasives or excessive scrubbing as this may cause scratches or remove designs.

LIMITED 12 MONTH GUARANTEE ON INDOORS

All Indoors Products are guaranteed against any manufacturing faults or defects for a period of 12 months from date of purchase. For our guarantee to be valid, all of the above guide-lines must be followed. Timber is a naturally grown product which makes every door unique as such there can be a certain amount of colour variation in the timber or the veneer. Uniformity of grain or knots cannot be guaranteed. In the event that there is any defect in the product arising from manufacture or materials, we will immediately replace or refund the door, however no liability can be accepted for any other consequential costs such as painting, storage or installation.



CHECK OUT OUR WEBSITE AT **WWW.INDOORS.IE** FOR LATEST UPDATES


THE TOTAL COLLECTION

	-												1	
Page 9	Page 9	Page 11	Page 11	Page 11	Page 11	Page 13	Page 13	Page 13	Page 13	Page 14	Page 14	Page 15	Page 15	Page 16
													•	+
Page 16	Page 17	Page 17	Page 17	Page 18	Page 19	Page 19	Page 19	Page 19	Page 21	Page 21	Page 21	Page 21	Page 33	Page 33
		ť	-8											
Page 33	Page 33	Page 33	Page 33	Page 36	Page 23	Page 23	Page 23	Page 23	Page 24	Page 24	Page 24	Page 25	Page 25	Page 25
Page 25	Page 25	Page 27	Page 29	Page 29	Page 29	Page 31	Page 31	Page 31	Page 31					
Page 25	Page 25	Page 27	Page 29	Page 29	Page 29	Page 31	Page 31	Page 31	Page 31					

STYLISH INTERIOR DOORS THAT LAST


		[,	[,					-0				
Page 37	Page 37	Page 37	Page 37	Page 39	Page 39	Page 39	Page 40	Page 40	Page 40			
		•			U		*	-			1	
Page 42	Page 42	Page 42	Page 42	Page 43	Page 43	Page 43	Page 43	Page 43	Page 44	Page 44	Page 45	Page 45
			~									
Page 46	Page 46	Page 46	Page 46	Page 46	Page 46					Page 55	Page 55	Page 64
	-	ESSENTIAL F		FC SL DC	IDEFOLD DLDING, IDEING DORS ORS				FIREDOC GLAZING OPTIONS PAGE 41	; .	50 F0	

CHECK OUT OUR WEBSITE AT **WWW.INDOORS.IE** FOR LATEST UPDATES









fashion

hoose Classic Styling with a Modern twist... let the light shine through with our glazed collections or choose from our wide variety of finishes.

PRIMED FOR YOU to add your most desirable colour...



Visit us online to review our entire collection at your leisure. Find your nearest stockist and showroom all at the touch of a button...

www.indoors.ie